

WELCOME TO YEAR 3

YEAR 3

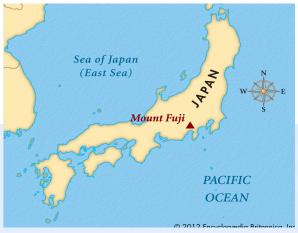












Annapurna Hurvinder

Ararat Angela

Fuji Bruno

WELCOME TO YEAR 3

- Curriculum
- Homework
- PE / Swimming
- Lunches
- Communication
- Classroom Visit & Questions

Year 3 Example Timetable

	8:50 – 9:10	9:10 – 10:10	10:10 - 10:45	10:45 11:00	11:00 – 12:20			12:20 1:20	1:20 - 2:20		2:20- 3:20	3:20 3:30
М	Team Time	English	Reading		Maths		Maths Fluency		P.E.		Art / DT	Class Book
T	SLT Assembly	9.10 - 9.50 PE	9.50 - 10.45 Music	B R	11 - 11.50 Spanish		Maths Fluency	L U	English		Maths	
W	Music Assembly	English	Reading	E A K	Maths		Handwriting	N C H	R.E.		Computing	Class Book
TH	Age-Phase Assembly	English	Reading		Maths		Library		PSHE		Science	Class Book
FR	Sharing Assembly / SC Meeting	History / Geo	ography		Maths		Spelling k & Lesson		Reading	Class Book	2:30 Home Tim	e

Year 3 Curriculum

Autumn

World War II



How and why did life in Britain change during the Second World War?

Spring

The Roman Empire & Roman Britain



How did the Romans change Britain?

<u>Summer</u>

Our Restless Planet



How do the Earth's movements affect people and places?

Autumn Term Overview

Science

Light

Shadows, transparent, opaque, translucent

Animals including Humans

Animal nutrition, skeletons

Art

Painting

Henry Moore

Photography

Bill Brandt

History

Cause and consequence of war, life on the home front and in the local area, evacuation, rationing, role of women, propaganda.

PE and Games

Fundamentals

Dance

(Class Teacher)

Hockey

Dodgeball

(Sports Coach)

Computing

E-Safety

Self-Image & Identify, Online Relationships

Animation

Pivot Animator

RE

What is special about Guru Nanak?

What can we learn from the Bible?

DT

Textiles

Cushions

Running stitch and cross-stitch

PSHE and Citizenship

Physical, Emotional and Mental Self-Esteem Community

First Aid

Calling for help

Music

Staff Notation Glockenspiels Introduction Let your spirit fly (Debussy)

Spanish

Greetings, Numbers to 30, classroom commands, Myself

English Reading, Writing & SPAG



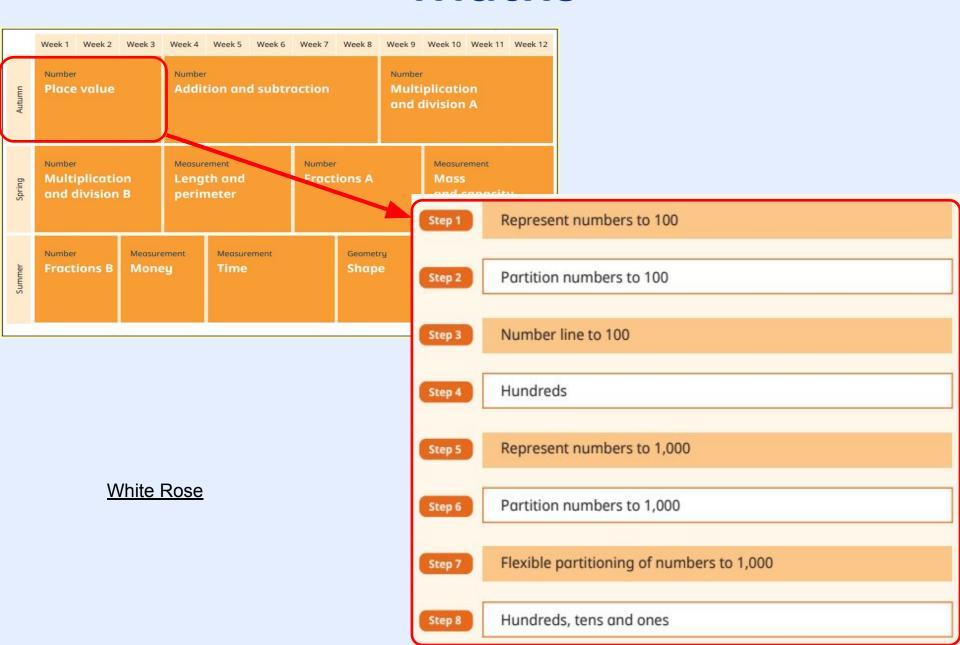
Predicting	Inferring 🗬				
I wonder if I predict I think that I bet that Because I imagine I think * will happen I think I will learn I think it will be set out The next part will be about	The word * tells me The part * tells me This makes me think that I think this character because I think the setting is I think the mood is I think the writer's viewpoint is I think this character's viewpoint is				
Asking questions?	Evaluating 🚯 🚱				
Who What When When I wonder Why How What if Why do you think How do we know	Language The word/phrase * works well because I like the way the author uses * it makes me think about I think it would have read better if It's very clever the way the author uses * because The sentence * has high impact because Organisation The text is organised well because The presentation helps the reader because The structure could be improved by				
Clarifying STOP	Making connections				
I think that means I didn't understand What does * mean? I need to reread this part because * is a tricky word so I I didn't understand * so I Let's reread because it didn't make sense.	Text to self: I know about this because I I've been to / seen I saw a programme about this I can identify with this character because Text to text: I think this book is a * (genre) book because This reminds me of * because This is similar to * because This character is similar to * because				
Summarising 👺	Text to world: This links to This is because				
The key idea is The most important ideas are * and I know that because This part is about The headline would be In 10 words The main theme is	Learning Behaviours Support and actively listen to others Discuss and explain our ideas Take responsibility for your own and your group's learning.				

Maths – Year 3 Overview




·												
	Week 1	Week 2	Week 3	Week 4	Week 5	Week 6	Week 7	Week 8	Week 9	Week 10	Week 11	Week 12
Autumn	Number Place	value		Number Addition and subtraction					Number Multiplication and division A			
Spring	Number Multiplication and division B			Measurement Length and perimeter			Number Fractions A			Measurement Mass and capacity		
Summer	Number Fracti	ions B	Measure Mone	the contract of	Measure Time		N. 1975		Geometry Shape		stics	Consolidation

Maths



Maths



Revise



Learn



Times Table

0 x 4 = 0
1 x 4 = 4
2 x 4 = 8
3 x 4 = 12
4 x 4 = 16
5 x 4 = 20
6 x 4 = 24
7 x 4 = 28
8 x 4 = 32
9 x 4 = 36
10 x 4 = 40
11 x 4 = 44
12 x 4 = 48



Year 3 Homework



Reading



Book bags must be returned by Wednesday morning

Spelling

<u>terrible</u>	6	credible	7
<u>legible</u>	6	visib <u>le</u>	6
sensib <u>le</u>	7	edib <u>le</u>	5
ho <u>rrible</u>	6	reversible	8
possible	6	responsib <u>le</u>	10

Homework is set on Friday

Maths





Year 3 Homework

Home Learning Project

Year 3
Autumn Term

World War II





How and why did life in Britain change during the Second World War?

To be completed by the end of each term.

Model Makers & Designers

- Create a 3D timeline of events that occurred in World War II.
- Create your own model gas mask.
- Find out more about the fighter planes used by German and British pilots.
 Create a model fighter plane.
- Design an Anderson Shelter/air raid shelter
- Make a shoebox diorama of a scene from wartime Britain e.g. a scene from the Blitz.





Marvellous Mathematicians

 Create a graph comparing the size of armies from different nations involved in the war.





Don't forget to use Times Tables Rock Stars and 1 Minute Maths regularly.



Remarkable Researchers

- Research WW2 propaganda posters. Make your own in a similar style.
- Visit a WW2 museum e.g. Imperial War Museum, Canterbury Heritage Museum, Kent Battle of Britain Museum or the Spitfire and Hurricane Memorial Museum. Take photos and create a poster showing what you learned.
- Find out what 'Dig for Victory' was, Present your findings in an interesting way.
- Research how WW2 affected your local area.
 You could visit Hackney Museum to help.



- Record a podcast discussing an aspect of World War 2.
- Make a video animation linked to WW2.

Map Challenges

- Make a map of the world showing countries involved in the war, Include details of Allies and Axis powers,
- Find out where children were evacuated from and to in England, Show this on a map.

Wonderful Writers

- Imagine you are an evacuee. Write a letter home to your family explaining what has happened to you.
- Write in role as a soldier to his family about life in the trenches.
- Write a biography of a key person involved in the war e.g. Winston Churchill
- Write a script for a radio news broadcast about a key event during World War 2.
- Write a war based story/poem.
- Research & create a fact file on key events in the war e.g. Battle of Britain, the Blitz, VE day or D-Day. You could present your work in writing, as a poster or in a PowerPoint presentation.





Get Cooking!

- Research rationing and make a ration recipe. Photograph the meal and write out the recipe. Write a review of the meal
- Write a menu using some of the ration recipes you find out about.





PE

- □ Annapurna: Tuesday and Thursday
- □ Ararat: Monday and Tuesday
- Fuji: Monday and Tuesday



Please ensure that your child comes to school wearing their PE kit on these days

PLEASE LABEL ALL CLOTHING

TBC Spring Term – **Swimming** – 2 week block

School Lunch

[WEEKLY MENU] Weel WeeksCommencing: Mon 18th Sept - Mon 16th Oct - Mon 20th Nov - Mon 18th Dec Friday Monday Tuesday Wednesday Thursday Main Quorn Hot Dog Beef Bolognese Hoi Sin Vegetable Roast Chicken 4 Fish Fingers → Chips Noodles Dish of (E, G, SE*) Roast Gravy (F, G) (CE, E, G, MU*, SO) the Day Vegan Sausage Roll Vegetarian Roasted Vegetable Veggie Meatballs in a with Tomato Veggie Burger in a Bun Jerk Vegetable Wrap Rich Tomato Sauce (CE, E*, G, MU*, SE*, SO*) Parcel (CE, G) Dish of the Ketchup (G, SE*) (G) (G, MK*, SO) Day Chips Wedges Rice & Peas Pasta (G) Baby Roast Potatoes Vegetable Beans Peas (CE) Green Salad Medley of Seasonal Peas Choice Salad Vegetables Carrots Winter Berry Chocolate & Pear Summer Fruit Fruit Jelly Dessert of Cheesecake Cake with Caramel Yoghurt Lemon Cake with Lemon Drizzle the Day (MK) (E*, G, MK, SO*) (E, G, MK) (E, G, MK) See Board for Details Jacket Details - options inc. Details - options inc. Details - options inc. options inc. Cheese Details - options inc. Cheese (MK, Tuna Mayo (F) & Beans Cheese (MK, Tuna Mayo (F) & Beans Cheese (MK, Tuna Potato Bar (MK, Tuna Mayo (F) 4 Cheese (MK, Tupa Mayo (F) & Beans Beans Mayo (F) & Beans Salad Bar Salad Bar Salad Bar Salad Bar Homemade Bread Homemade Bread Cold Salad Bar Homemade Bread Homemade Bread (G, MK, SO) Fresh Homemade Bread (G, MK, SO) (G, MK, SO) (G, MK, SO) Selection (G. MK, SO) Fresh Fresh Fruit Fresh Fruit Fruit Fresh Fruit Millfields Community <u>CE = Celery, CR = Crustacean, E = Eggs, F = Fish, G = Cereals Containing Gluten, L = Lupin, MK = Milk,</u> Primary School MO = Molluscs, MU = Mustard, N = Nuts, P = Peanuts, SO = Soya, SU = Sulphur, SE = Sesame Seeds * = May Contain

Please book school lunch via SCOPAY

Menu available on website

Communication







http://www.millfields.hackney.sch.uk/







the skills they've learned through national standards cycle training and to help them see how easy it is

to travel around Hackney by bike. The riders started at Hackney Downs, travelling from there to Clissold Park, before heading on to London Fields, past Hackney Town Hall and back to Hackney Downs

Then today, many of our Cycling Team have taken part in a sponsored cycle ride — they did the last

10 miles of a 50 mile ride and have so far raised an amazing £1,750. Thanks to all the families and friends who have donated. They had beautiful weather today and cycled up the towpath to Ware. They

hope to reach their target of £1950 by the end of today in order to raise money for World Bicycle Re-

lief that will provide 20 bikes for children to ride to school in poorer countries across the world. If you can and would like to help, please click on the link.. https://www.justgiving.com/Millfields50miles. Thank you so much to parents, Paul and Nicky, who organised the whole thing and to all the parents and staff



Our school target: 96.5%

Last week: 95.1 %

Winning classes:

KS1 Brown (98.3%)

KS2 Macintosh (99.1%)

Well done!

Tuck Shop

Important Dates

Themed Weeks

Maths Week

WB 25th September

Black History Month

WB 2nd October

Switch Off Fortnight

WB 6th November

Anti-Bullying Week

WB 13th November

Assessment Week

WB 27th November

Christmas Events

WB 11th December

Dress Up Days

Maths Rock Stars

Friday 29th September

Show Racism the Red Card

Friday 20th October

Odd Socks

Monday 13th November

Pyjamas (Children in Need)

Friday 17th November

Christmas Jumper Day

Wednesday 20th December

Christmas Lunch

TBC

Other dates for your diary

Outdoor Day

Friday 15th September

Individual Photo Day

Tuesday 19th September

E-Safety Day

Thursday 5th October

Parents Evening

Tuesday 14th and Wednesday 15th November

LKS2 Winter Concert

WB 14th December

*all dates accurate as of 11/09/23





Emma
eruane@millfields.hackney.sch.uk
Assistant Head/Phase Lead for Lower Key Stage 2

Kingsley
kfry@millfields.hackney.sch.uk
SENCO - Special educational needs coordinator





Crystal
cgreen@millfields.hackney.sch.uk
Senior Admin Officer - Attendance/Admissions

Ifeoma
iudeaja@millfields.hackney.sch.uk
Extended School Manager/Clubs



Classroom Visits & Questions



